

Available online at www.sciencedirect.com



Tetrahedron Letters 45 (2004) 3317-3320

Tetrahedron Letters

## A new 20-membered macrocyclic dilactam: an unexpected product of a tri-*n*-butyltin hydride-mediated radical reaction $\stackrel{\text{}_{\sim}}{\sim}$

André A. G. Faraco,<sup>a</sup> Maria Auxiliadôra F. Prado,<sup>b,\*</sup> Rosemeire B. Alves,<sup>a</sup> Renata F. P. Faraco,<sup>b</sup> Ricardo J. Alves,<sup>b</sup> José D. Souza-Filho,<sup>a</sup> Eduardo C. Meurer<sup>c</sup> and Marcos N. Eberlin<sup>c</sup>

<sup>a</sup>Departamento de Química, Instituto de Ciências Exatas, Universidade Federal de Minas Gerais, Avenida Antônio Carlos 6627, 31.270-901 Belo Horizonte, MG, Brazil

<sup>b</sup>Departamento de Produtos Farmacêuticos, Faculdade de Farmácia, Universidade Federal de Minas Gerais, Avenida Olegário Maciel 2360, 30.180-112 Belo Horizonte, MG, Brazil <sup>c</sup>Instituto de Química, Laboratório Thomson de Espectrometria de Massas, Universidade Estadual de Campinas, 13.083-970 Campinas, SP, Brazil

Received 20 October 2003; revised 3 February 2004; accepted 9 February 2004

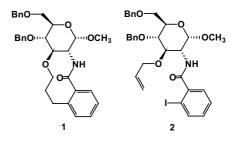
Abstract—The tri-*n*-butyltin hydride-mediated reaction of methyl 3-*O*-allyl-4,6-di-*O*-benzyl-2-deoxy-2-(2-iodobenzoylamino)-α-D-glucopyranoside affords an unexpected benzomacrodilactam. The structure of this new 20-membered macrocyclic dilactam has been elucidated by electrospray mass and tandem mass spectrometry (ESI-MS/MS) and by <sup>1</sup>H, <sup>13</sup>C NMR spectroscopy, COSY, TOCSY, HMQC and HMBC experiments.

© 2004 Elsevier Ltd. All rights reserved.

In continuing studies<sup>1-4</sup> of Bu<sub>3</sub>SnH-mediated radical cyclizations, we have applied unsaturated organohalides to synthesize lactones and lactams, most particularly benzomacrolactams from ortho-iodobenzamides bearing a side allyloxy group.<sup>1–3</sup> These studies confirmed that 12and 11-endo cyclizations are preferred over the corresponding 11- and 10-exo cyclizations, in agreement with both the general guideline for radical macrocyclization that states that 'endo cyclization modes are favored'5 and with other experimental results on macrocyclization.<sup>6-12</sup> But in contrast with the larger ones, small macrocycles (10–12 membered) are known to be extremely difficult (if not impossible) to synthesize.<sup>13,14</sup> It was therefore important to find that, by an endo-selective intramolecular attack of an aryl radical to an unsaturated carboncarbon bound, a 10-membered ring lactam could be obtained in 45% yield.<sup>14</sup> We have also shown that a sugar unit in the *ortho*-iodobenzamides aids the 11-endo

Keywords: Macrolactam; Aryl radical cyclization; Macrocycle.

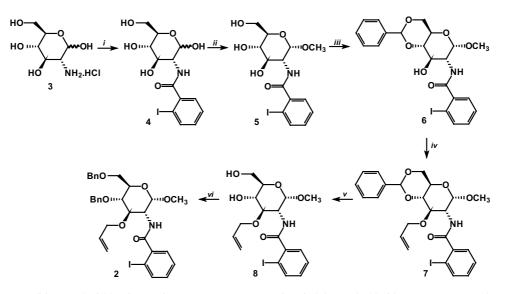
Supplementary data associated with this article can be found, in the online version, at doi:10.1016/j.tetlet.2004.02.116 aryl radical cyclizations.<sup>1,2</sup> Based on these encouraging results, we decided to test the Bu<sub>3</sub>SnH-mediated 10-*endo* radical cyclization reaction with methyl 3-*O*-allyl-4,6-di-*O*-benzyl-2-deoxy-2-(2-iodobenzoylamino)- $\alpha$ -D-gluco-pyranoside (**2**) as a route to synthesize the 10-membered benzomacrolactam **1**.



The iodobenzamide **2** was prepared from D-glucosamine hydrochloride (**3**) in six conventional synthetic steps (Scheme 1): reaction of **3** with 2-iodobenzoyl chloride,<sup>15</sup> treatment of **4** with methanol in the presence of acidic resin (IR-120), protection of the C-4 and C-6 hydroxy groups of methyl glycoside **5** as benzylidene acetal,<sup>16</sup> treatment of **6** with allyl bromide under phase transfer catalyst,<sup>17</sup> removal of benzylidene group under mild

<sup>\*</sup> Corresponding author. Tel.: +55-31-3339-7687; fax: +55-31-3339-7663; e-mail: doraprad@dedalus.lcc.ufmg.br

<sup>0040-4039/\$ -</sup> see front matter @ 2004 Elsevier Ltd. All rights reserved. doi:10.1016/j.tetlet.2004.02.116



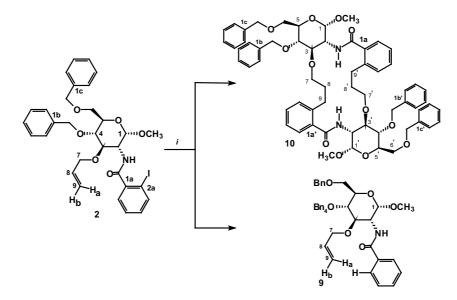
Scheme 1. Reagents, conditions and yields: (i) 6 equiv NaHCO<sub>3</sub> (aq), 1.5 equiv 2-iodobenzoyl chloride (acetone),  $0^{\circ}C$  3h, 25 °C rt, 73%; (ii) anhydrous methanol, IR-120 resin (cat.), reflux, 58%; (iii) 13.4 equiv benzaldehyde, 2 equiv ZnCl<sub>2</sub>, rt, 64%; (iv) 0.5 equiv Bu<sub>4</sub>NBr, 10% aq NaOH, CH<sub>2</sub>Cl<sub>2</sub>, 2.0 equiv allyl bromide, rt, 76%; (v) acetone, aqueous HCl (cat.), reflux, 73%; (vi) 3.5 equiv KOH, 8 equiv BnCl, 80 °C, 2 25%, 8 50%.

acidic conditions<sup>18</sup> and O-benzylation of hydroxy groups at C-4 and C- $6^{19}$  of **8**.

The benzamide **2** was submitted to the recommended Bu<sub>3</sub>SnH-mediated reaction conditions.<sup>13,20,21</sup> A mixture of Bu<sub>3</sub>SnH (1.5 equiv) and AIBN (catalytic amount) in nitrogen-saturated anhydrous benzene was added over 1 h to a solution of **2** in nitrogen-saturated anhydrous benzene maintained at 80 °C to give a reaction mixture 0.012 mol L<sup>-1</sup> in Bu<sub>3</sub>SnH. After addition was completed, the reaction mixture was heated under reflux for an hour. Solvent removal and column chromatography on silica gel of the crude product provided two main products. The minor product (27% yield) was readily identified from its <sup>1</sup>H NMR data as the uncyclized reduced product: methyl 3-*O*-allyl-4,6-di-*O*-benzyl-2-benzoylamino-2-deoxy- $\alpha$ -D-glucopyranoside **9** (Scheme

2). The NMR and MS data of the major product were found, however, to be incompatible with the structure of the expected macrolactam **1**. A detailed analysis of the MS and NMR data, as discussed below, allows us to identify this major product (40% yield) as the interesting, new 20-membered benzomacrodilactam  $10^{22}$  (Scheme 2).

*MS analysis:* Mass (MS) and tandem mass spectrometry (MS/MS) with electrospray ionization (ESI) has been incorporated into the major techniques particularly for the structural characterization of large and/or more polar molecules.<sup>23</sup> We have therefore use these MS techniques for the structural characterization of the unknown, unexpected product. The ESI-MS spectrum in the positive ion mode of a methanolic solution of the major product shows an ion of m/z 1035.624 (m/z



Scheme 2. Reagents, conditions and yields: (i) 1.5 equiv Bu<sub>3</sub>SnH, AIBN (cat.), benzene, reflux, 9 27% 10 40%.

3319

1035.5001 calculated for  $C_{62}H_{70}N_2O_{12}+H^+$ ), which displays a m/z ratio and an isotopic distribution that matches that of the protonated molecule of a *dimer of lactam* 1 (2×C<sub>31</sub>H<sub>35</sub>NO<sub>6</sub>). The ESI-MS/MS spectrum of the protonated molecule (MH<sup>+</sup>) is also very indicative of dimerization since it shows that MH<sup>+</sup> dissociates to a great extent by *'in-half* breaking, that is, by loosing a neutral molecule of  $C_{31}H_{35}NO_6$  composition (517 u, likely a neutral molecule of the monomeric lactam 1) to form a fragment ion of m/z 518 with a [C<sub>31</sub>H<sub>35</sub>NO<sub>6</sub>+H]<sup>+</sup> composition. The ESI-MS and ESI-MS/MS data indicates therefore that a dimer of 1 has been formed, likely the new 20-membered benzomacrodilactam 10.

*NMR analysis:* The <sup>1</sup>H and <sup>13</sup>C NMR data of the major product, likely **10**, reveals the presence of two carbohydrate moieties, two metoxy groups, two amide carbonyl, two amide hydrogen, six phenyl and twelve sp<sup>3</sup> metylenes, eight of them bearing an oxygen atom (two of sugar unit, four benzyloxy groups and two methylene deriving from allyloxy group). These NMR data, similarly to the ESI-MS data, suggests the molecule to display a dimeric structure. The 20-membered ring is suggested by the presence of four sp<sup>3</sup> methylene groups, which are not bounded to a heteroatom. Connectivity studies by COSY, TOCSY, HMQC and HMBC experiments enabled us to depict the structure of **10** in detail.

We proposed that lactam 10 could have been formed by an initial unusual intermolecular radical reaction followed by a 20-endo cyclization process. We believe that an intermolecular reaction is favored in this case owing to the known constraints associated with 10-ring closure.13,14 Bu<sub>3</sub>SnH-mediated intermolecular addition of aryl radicals to the double bound of alkenes has been reported,<sup>24</sup> which could support the unusual bimolecular addition of any radical of 2 to sp<sup>2</sup> terminal carbon of allyloxy group of another molecule of **2**. This preferential intermolecular attack, instead of that to benzene to form the fully aromatized product as a consequence of deproportionation or oxidation of the intermediate cyclohexenyl radical,<sup>25</sup> can be explain by assuming that the rate constant of the former reaction is smaller based on the rate constants for the reactions of phenyl radicals to benzene  $(4.5 \times 10^5)$  and cyclohexene  $(2.8 \times 10^8)$ .<sup>26</sup>

In summary, Bu<sub>3</sub>SnH-induced aryl radical cyclization of *ortho*-allyloxyiodobenzamide **2** fails to proceeds through a 10-*endo* mode, which we expected to afford the 10-membered lactam **1**. Instead, **2** forms predominantly the macrolactam **10**, as indicated by MS and NMR analysis. Formation of the new 20-membered macrocycle dilactam **10** shows the potential of Bu<sub>3</sub>SnH-mediated aryl radical cyclization in the synthesis of macrocycles incorporating large rings and polyfunctional groups.

## Acknowledgements

A.A.G.F. and M.A.F.P. thank the Conselho Nacional de Desenvolvimento Científico e Tecnológico (CNPq)

for fellowship. The authors thank CNPq, the Fundação de Amparo à Pesquisa do Estado de Minas Gerais (FAPEMIG) and Fundação de Amparo à Pesquisa do Estado de São Paulo (FAPESP) for financial support.

## **References and notes**

- Prado, M. A. F.; Alves, R. J.; Souza Filho, J. D.; Alves, R. B.; Pedrosa, M. T. C.; Prado, R. F.; Faraco, A. A. G. J. Chem. Soc., Perkin Trans. 1 2000, 1853–1857.
- Binatti, I.; Prado, M. A. F.; Alves, R. J.; Souza-Filho, J. D. J. Braz. Chem. Soc. 2002, 3, 570–575.
- Faraco, A. A. G.; Prado, M. A. F.; Alves, R. J.; Souza-Filho, J. D.; Alves, R. B.; Faraco, R. F. Synth. Commun. 2003, 33, 463–474.
- Oliveira, R. B.; Prado, M. A. F.; Alves, R. J.; Souza-Filho, J. D. J. Braz. Chem. Soc. 2003, 14, 442–448.
- Porter, N. A.; Chang, V. H. T. J. Am. Chem. Soc. 1987, 109, 4976–4981.
- Gibson, S. E.; Guilo, N.; Tozer, M. J. Chem. Commun. 1997, 637–638.
- Chattopadhayay, P.; Mukherjee, M.; Ghosh, S. Chem. Commun. 1997, 2139–2140.
- Ghosh, A. K.; Ghosh, K.; Pal, S.; Ghatak, U. R. J. Chem. Soc., Chem. Commun. 1993, 809–811.
- Ghosh, K.; Ghosh, A. K.; Ghatak, U. R. J. Chem. Soc., Chem. Commun. 1994, 629–630.
- Ghosh, K.; Ghatak, U. R. Tetrahedron Lett. 1995, 36, 4897–4900.
- 11. Nandi, A.; Mukhopadhyay, R.; Chattopadhyay, P. J. Chem. Soc., Perkin Trans. 1 2001, 3346–3351.
- 12. Nandi, A.; Chattopadhyay, P. *Tetrahedron Lett.* **2002**, *43*, 5977–5980.
- Baldwin, J. E.; Adlington, R. M.; Ramcharitar, S. H. *Tetrahedron* 1992, 48, 3413–3428.
- Lamas, C.; Saá, L.; Castedo, L.; Domínguez, D. Tetrahedron Lett. 1992, 33, 5653–5654.
- Horton, D.; Sorenson, R. J.; Weckerle, W. Carbohydr. Res. 1977, 58, 125–138.
- 16. Hall, D. M. Carbohydr. Res. 1980, 86, 158-160.
- 17. Pietraszkiewicz, M.; Jurckzak, J. Tetrahedron 1984, 40, 2967–2970.
- 18. Bell, D. J.; Lorder, J. J. Chem. Soc. 1940, 453-455.
- Fréchet, M. J.; Baer, H. H. Can. J. Chem. 1975, 53, 670– 679.
- Beckwith, A. L. J.; Drok, K.; Maillard, B.; Degueil-Castaing, M.; Philippon, A. Chem. Commun. 1997, 499–500.
- 21. Marinovic, N. N.; Ramanathan, H. Tetrahedron Lett. 1983, 24, 1871–1874.
- The 20-membered dilactam is an oil; [α]<sub>D</sub> +18 (*c* 0.57, CHCl<sub>3</sub>); ESIMS *m*/*z* [M<sup>-</sup>], 1034.4929, [M+H]<sup>+</sup> 1035.4962. C<sub>62</sub>H<sub>70</sub>N<sub>2</sub>O<sub>12</sub> requires for [M<sup>-</sup>] 1034.492876 and for [M+H]<sup>+</sup> 1035.500701.
- (a) Kotiaho, T.; Eberlin, M. N.; Vainiotalo, P.; Kostiainen, R. J. Am. Soc. Mass Spectrom. 2000, 11, 526; (b) Rioli, V.; Gozzo, F. C.; Shida, C. S.; Krieger, J. E.; Heimann, A. S.; Linardi, A.; Almeida, P. C.; Hyslop, S.; Eberlin, M. N.; Ferro, E. S. J. Biol. Chem. 2003, 278, 8547; (c) Koch, K. J.; Gozzo, F. C.; Nanita, S.; Eberlin, M. N.; Cooks, R. G. Angew. Chem., Int. Ed. 2002, 41, 1721; (d) Stefani, R.; Eberlin, M. N.; Tomazela, D. M.; Da Costa, F. B. J. Nat. Prod. 2003, 66, 401–403; (e) Hamerski, L.; Furlan, M.; Silva, D. H. S.; Cavalheiro, A. J.; Eberlin, M.

N.; Tomazela, D. M.; Bolzani, V. S. *Phytochemistry* **2003**, *63*, 397–400.

- 24. Giese, B. Radicals in Organic Synthesis: Formation of Carbon–Carbon Bonds; Pergamon: Oxford, 1986.
- 25. Crich, D.; Sannigrahi, M. Tetrahedron 2002, 58, 3319-3322.
- Scaiano, J. C.; Stewart, L. C. J. Am. Chem. Soc. 1983, 105, 3609–3614.